QR Code Scavenger Hunt: Base 10 Blocks Start SHAPE SHAPE





Made by Kristin Kennedy

١	lame		
•	401116		

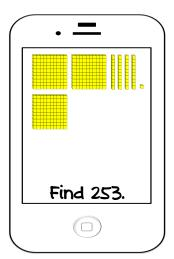
QR Code Scavenger Hunt Recording Sheet

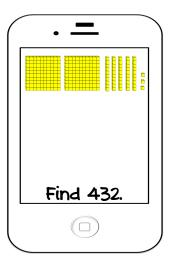
Directions: Find the phone that says "Start" and scan the QR code to reveal your first question. Figure out the answer and look for the phone that displays that answer. Then scan the QR code below it. Each time you scan a new QR code, it will lead you to the next phone. Record all of your answers below in the order in which you solved them.


Name of Skill	-			
· =		· =	.=	\
Start				
· =	· -	· =	.=	· -
				Finish
				©Kristin Kennedy

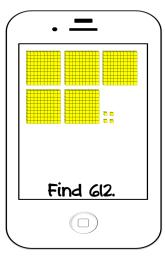
Base 10 Blocks QR Code Scavenger Hunt Answer Key

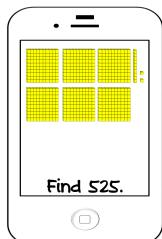





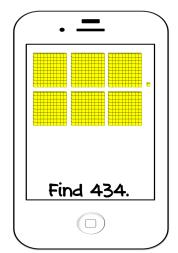






















Start





















©Kristin Kennedy









©Kristin Kennedy

QR Code Scavenger Hunt: Base 10 Blocks FREEBIE

Made by:

2 20 1

ecologicos correloring a a ra

Kristin Kennedy

http://www.teacherspayteachers.com/Store/Kristin-Kennedy

http://iteachltol.blogspot.com

Fonts by: www.kevinandamanda.com

Graphics by:

KPM Doodles

http://www.teacherspayteachers.com/Store/Edukate-And-Inspire

http://www.teacherspayteachers.com/Store/Teaching-In-A-Small-Town

www.ccteachfirst.blogspot.com

Thank you for downloading this freebie! Be sure to follow my store to receive updates about new products and future freebies. I would be so grateful if you rated this product on TpT.

The state of the